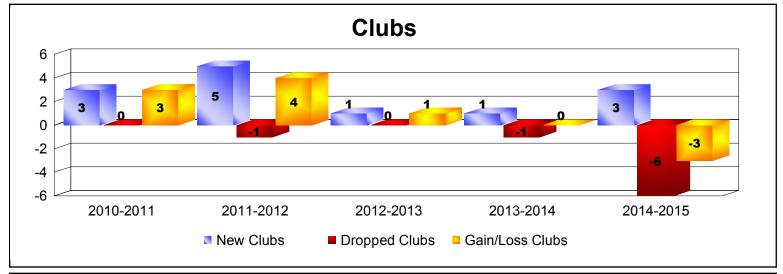
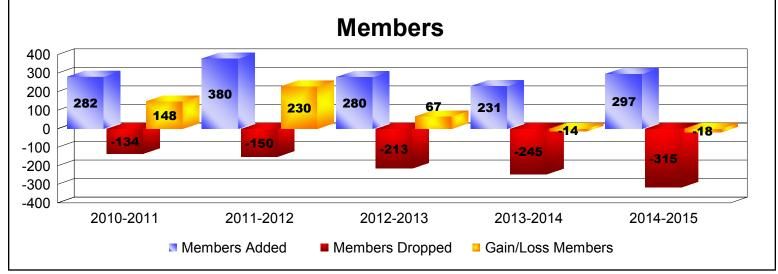
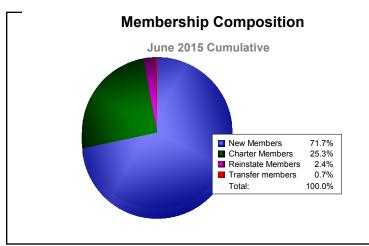
District LA 5

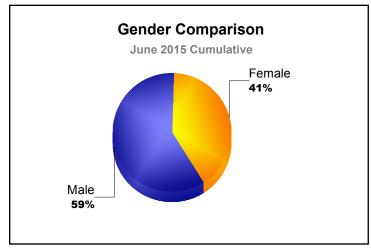
As of June 2015 Cumulative

Year	New Clubs	Dropped Clubs	Gain/ Loss Clubs	New Members	Charter Members	Reinstate Members	Transfer Members	Total Member Added	Total Members Dropped	Gain/ Loss Members
2010-2011	3	0	3	186	84	11	1	282	-134	148
2011-2012	5	-1	4	189	189	2	0	380	-150	230
2012-2013	1	0	1	193	84	1	2	280	-213	67
2013-2014	1	-1	0	195	31	5	0	231	-245	-14
2014-2015	3	-6	-3	213	75	7	2	297	-315	-18
Average	3	-2	1	195	93	5	1	294	-211	83









MBR0065 Page 1 of 1 7/23/2015 9:08:16AM